# **Watts Series CSM-81-F**

### Flow Measurement/Balancing Valves

Sizes: 21/2", 3", 4", 5", 6" and 8" (65, 80, 100, 125, 150, 200mm)

#### Installation Instructions

The Watts Series CSM-81-F Flow Measurement/Balancing Valves are lubricated plug valves designed for applications requiring balancing on medium to large flow rates. The valve flanges are in accordance with ANSI B16.1 Class 125. Face to Face dimensions are in accordance with ANSI B16.10.



CSM-81-F

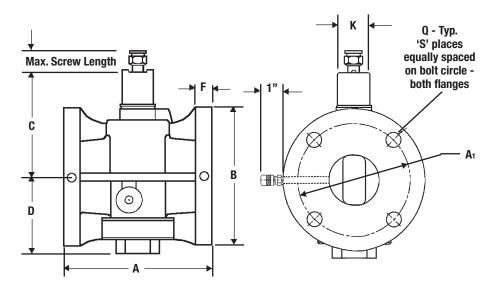
#### Installation

- 1. Install valve on return line of equipment to be balanced or as shown on the plans.
- 2. For maximum accuracy, the flow measurement/balancing valve should be located in an unrestricted straight pipe run so that no fittings (elbow, valve, tee, etc.) is closer to the flow measurement/balancing valve than 5 pipe diameters upstream and 2 pipe diameter downstream. If a balancing valve is located downstream from a circulation pump, allow a distance of ten (10) diameters between the pump and balancing valves.
- Series CSM-81-F flow measurement/balancing valves are bidirectional and should be installed to insure ease of hooking up meter and adjusting setting

### Flow Measurement Instruction

- With wrench, turn indicator to open position on indicator plate.
- 2. Connect, vent and prepare the differential gauge. Refer to instructions furnished with the gauge.
- 3. After initial pressure differential reading is taken, refer to flow rate charts to obtain flow rate based on pressure differential and valve setting. If flow rate is in excess of that specified, turn indicator towards closed position, noting pressure drop and valve setting and determining new flow rates from flow rate chart. The unit or system has now been balanced.
- 4. Disconnect differential gauge.

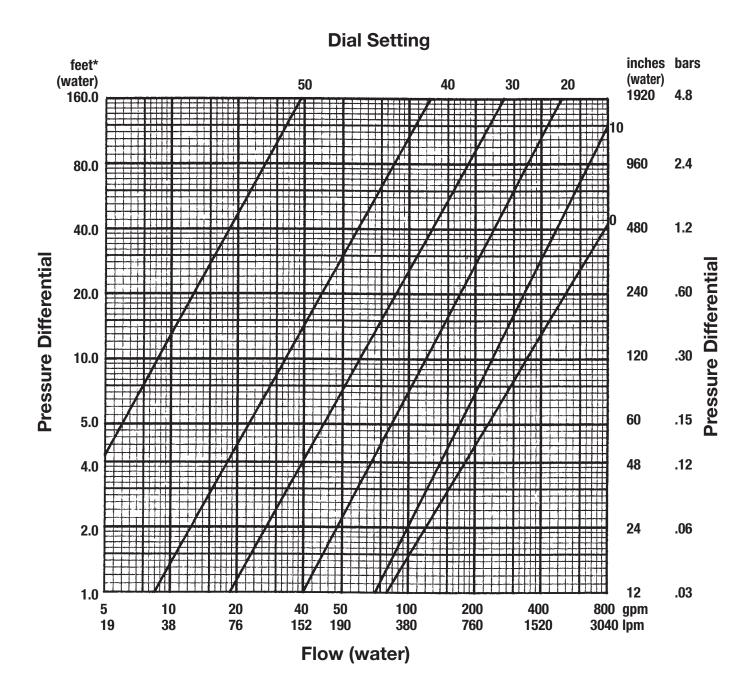
### **Dimensions**



MODEL NO.	ORDERING	SIZE	(DN)	DIMENSIONS WE															WEI	GHT				
	Code			Α		<b>A</b> 1		В		С		D		F		K		Q				S		
				Face to		Bolt		Flange		Center to		Center to		Flange		Square		Dia. of		Screw		No.of		
				Fa	ce	Circle		Dia.		Тор		Bottom		Thickness		Stem		Holes		Length		Holes		
		in.	mm	in.	mm	in.	mm	in.	mm	in.	mm	in.	mm.	in.	mm	in.	mm	in.	mm	in.	mm		lbs.	kgs.
CSM-81-F	036540	21/2	65	71/2	191	5½	140	7	178	51/8	130	3 <sup>15</sup> / <sub>16</sub>	99	11/16	17	11/4	31	3/4	19	21/2	64	4	29.5	13
CSM-81-F	036541	3	80	8	203	6	152	71/2	191	<b>5</b> <sup>7</sup> / <sub>16</sub>	137	<b>4</b> <sup>3</sup> ⁄ <sub>16</sub>	106	3/4	19	11/4	31	3/4	19	21/2	64	4	39	18
CSM-81-F	036535	4	100	9	229	71/2	191	9	229	61/2	165	<b>4</b> <sup>15</sup> ⁄ <sub>16</sub>	125	<sup>15</sup> /16	24	11/2	38	3/4	19	21/2	64	8	61.5	28
CSM-81-F	036542	5	125	10½	267	81/2	216	10	254	73/4	197	6	153	1	25	2	51	7/8	22	35/8	92	8	88	40
CSM-81-F	036543	6	150	10½	267	91/2	241	11	279	73/4	197	6	153	1	25	2	51	7/8	22	35/8	92	8	100	45
CSM-81-F	036544	8	200	1111/2	292	113/4	299	13½	343	93/16	233	61/2	165	11//8	29	2	51	7/8	22	35/8	92	8	172	78



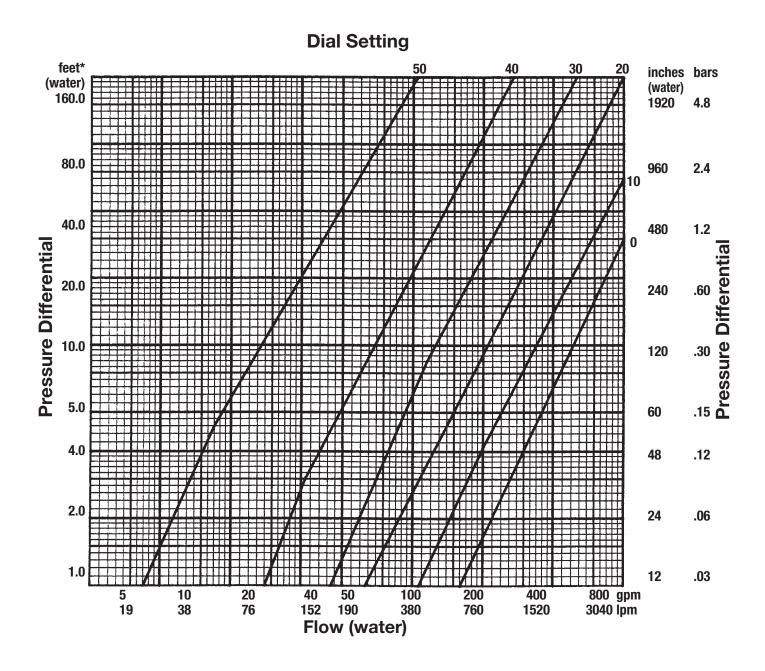
# 21/2" (65mm) CSM-81-F Flow Curve



<sup>\*</sup> To convert to kg/m², multiply feet of water by 304.8

<sup>\*</sup> To convert to psi, multiply feet of water by .4335

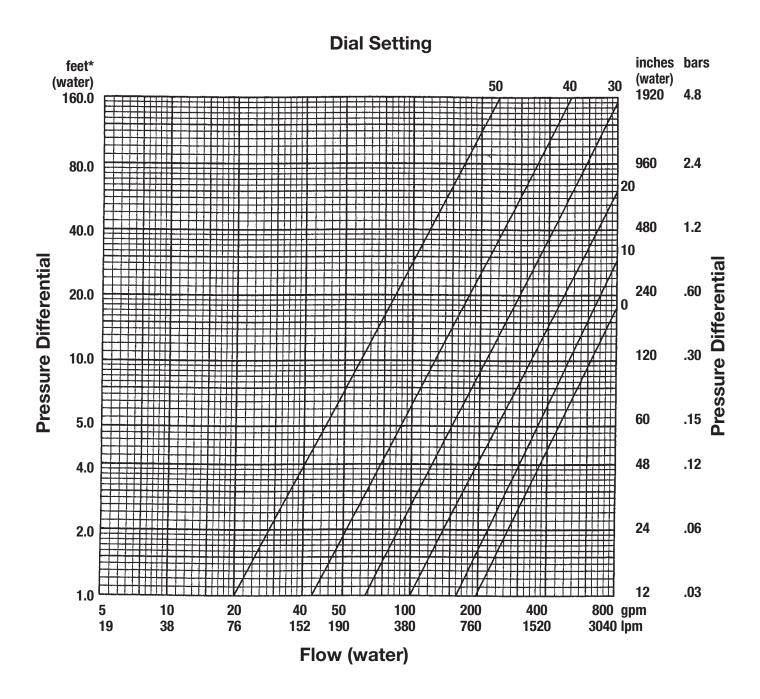
# 3" (75mm) CSM-81-F Flow Curve



<sup>\*</sup> To convert to kg/m², multiply feet of water by 304.8

<sup>\*</sup> To convert to psi, multiply feet of water by .4335

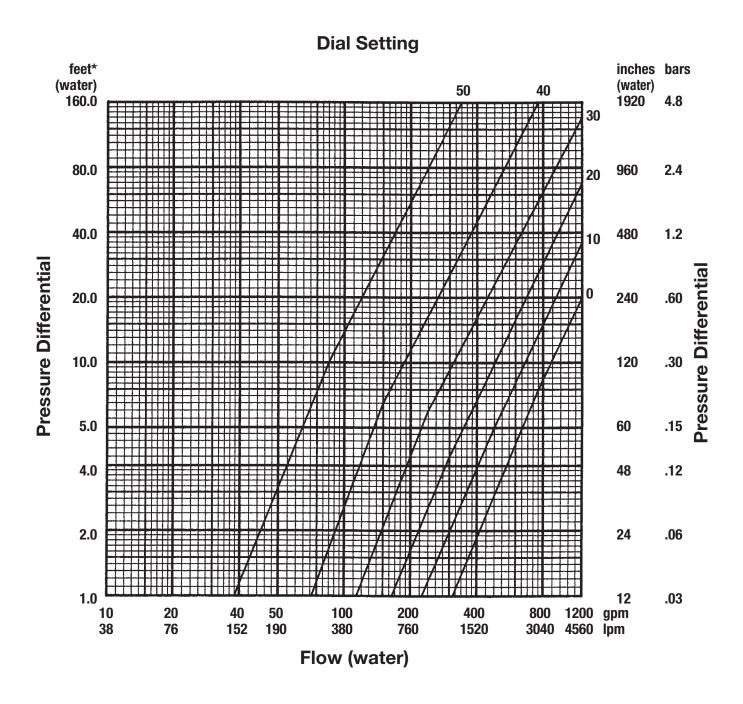
# 4" (100mm) CSM-81-F Flow Curve



<sup>\*</sup> To convert to kg/m², multiply feet of water by 304.8

<sup>\*</sup> To convert to psi, multiply feet of water by .4335

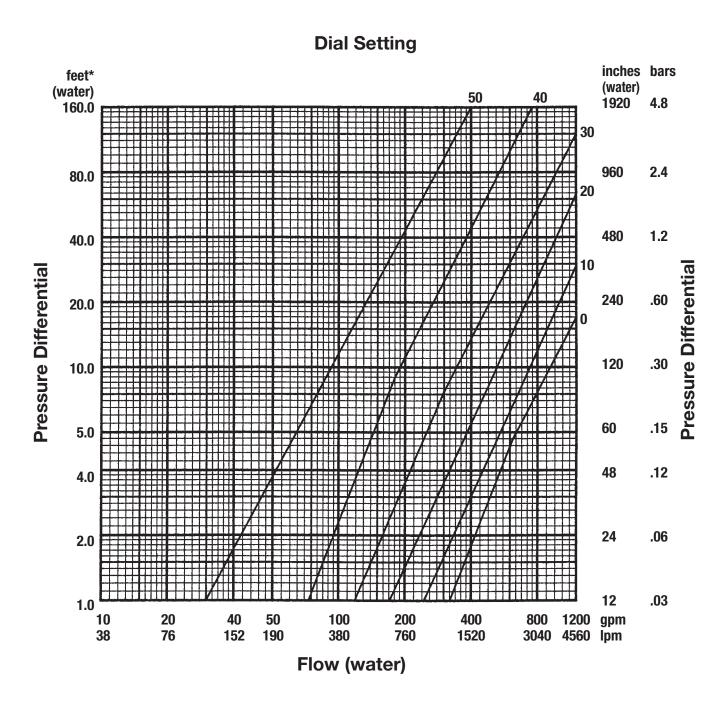
# 5" (125mm) CSM-81-F Flow Curve



<sup>\*</sup> To convert to kg/m², multiply feet of water by 304.8

<sup>\*</sup> To convert to psi, multiply feet of water by .4335

# 6" (150mm) CSM-81-F Flow Curve

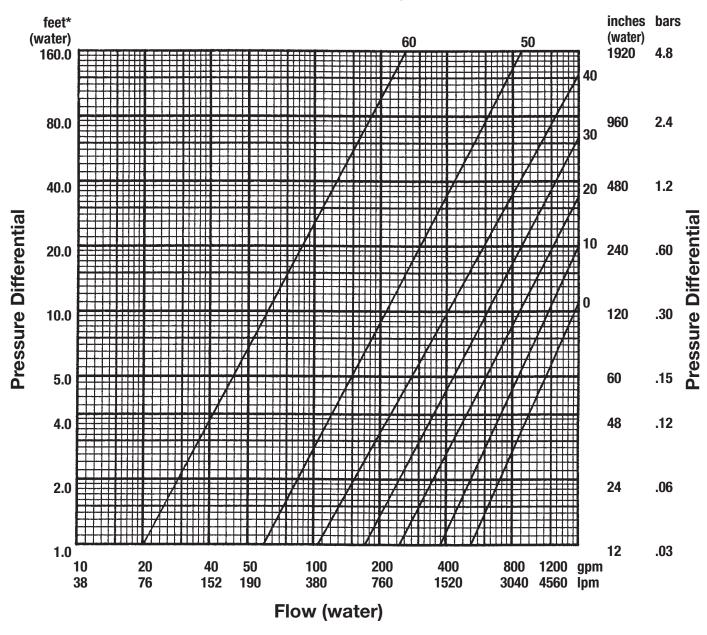


<sup>\*</sup> To convert to kg/m², multiply feet of water by 304.8

<sup>\*</sup> To convert to psi, multiply feet of water by .4335

# 8" (200mm) CSM-81-F Flow Curve





<sup>\*</sup> To convert to kg/m<sup>2</sup>, multiply feet of water by 304.8

<sup>\*</sup> To convert to psi, multiply feet of water by .4335

#### **CALIFORNIA PROPOSITION 65 WARNING**

WARNING: This product contains chemicals known to the State of California to cause cancer and birth defects or other reproductive harm. (California law requires this warning to be given to customers in the State of California.)

For more information: www.watts.com/prop65

Limited Warranty: Watts Regulator Co. (the "Company") warrants each product to be free from defects in material and workmanship under normal usage for a period of one year from the date of original shipment. In the event of such defects within the warranty period, the Company will, at its option, replace or recondition the product without charge.

THE WARRANTY SET FORTH HEREIN IS GIVEN EXPRESSLY AND IS THE ONLY WARRANTY GIVEN BY THE COMPANY WITH RESPECT TO THE PRODUCT. THE COMPANY MAKES NO OTHER WARRANTIES, EXPRESS OR IMPLIED. THE COMPANY HEREBY SPECIFICALLY DISCLAIMS ALL OTHER WARRANTIES, EXPRESS OR IMPLIED, INCLUDING BUT NOT LIMITED TO THE IMPLIED WARRANTIES OF MERCHANTABILITY AND FITNESS FOR A PARTICULAR PURPOSE.

The remedy described in the first paragraph of this warranty shall constitute the sole and exclusive remedy for breach of warranty, and the Company shall not be responsible for any incidental, special or consequential damages, including without limitation, lost profits or the cost of repairing or replacing other property which is damaged if this product does not work properly, other costs resulting from labor charges, delays, vandalism, negligence, fouling caused by foreign material, damage from adverse water conditions, chemical, or any other circumstances over which the Company has no control. This warranty shall be invalidated by any abuse, misuse, misuse, misuse, improper installation or improper maintenance or alteration of the product.

Some States do not allow limitations on how long an implied warranty lasts, and some States do not allow the exclusion or limitation of incidental or consequential damages. Therefore the above limitations may not apply to you. This Limited Warranty gives you specific legal rights, and you may have other rights that vary from State to State. You should consult applicable state laws to determine your rights. SO FAR AS IS CONSISTENT WITH APPLICABLE STATE LAW, ANY IMPLIED WARRANTIES THAT MAY NOT BE DISCLAIMED, INCLUDING THE IMPLIED WARRANTIES OF MERCHANTABILITY AND FITNESS FOR A PARTICULAR PURPOSE, ARE LIMITED IN DURATION TO ONE YEAR FROM THE DATE OF ORIGINAL SHIPMENT.





Water Safety & Flow Control Products

USA: 815 Chestnut St., No. Andover, MA 01845-6098; www.watts.com

Canada: 5435 North Service Rd., Burlington, ONT. L7L 5H7; www.wattscanada.ca