Renewable

allov seat

stainless steel

Job Name	Contractor
Job Location	Approval
Engineer	Contractor's P.O. No.
Approval	Representative

# LEAD FREE\*

# Series LFN223B, LFN223BS

# Super Capacity Water Pressure Reducing Valves\*\*

Sizes: 21/2" - 3"

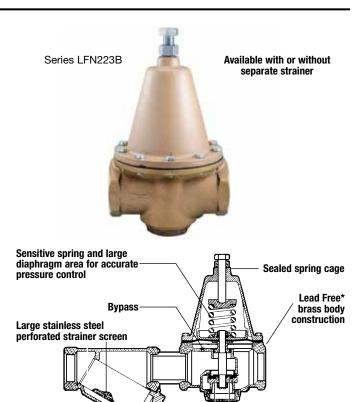
Series LFN223B and LFN223BS Super Capacity Water Pressure Reducing Valves are designed to reduce incoming water pressure to a sensible level to protect plumbing system components and reduce water consumption. The LFN223B/LFN223BS features Lead Free\* construction to comply with Lead Free\* installation requirements. This series is suitable for water supply pressures up to 300psi (20.7 bar) and may be adjusted from 25 - 75psi (172 - 517 kPa). The standard setting is 50psi (345 kPa). Series LFN223B features an enlarged diaphragm, spring cage and seat orifice for super capacity performance. Series LFN223BS has the same options as the LFN223B, except it is furnished with a Lead Free\* strainer. All parts are quickly and easily serviceable without removing the valve from the line. The standard bypass feature permits the flow of water back through the valve into the main when pressures, due to thermal expansion on the outlet side of the valve, exceed the pressure in the main supply.

#### **Features**

- Enlarged diaphragm, spring cage and seat orifice for super capacity performance
- Lead Free\* cast copper silicon alloy body construction
- Serviceable in line
- Series LFN223BS furnished with separate Lead Free\* strainer
- Standard bypass feature controls thermal expansion pressure\*\*\*
- Sealed spring cage on all models for accessible outdoor or pit installations

## **Specifications**

A Lead Free\* Water Pressure Reducing Valve shall be installed on the water service pipe near its entrance to the building where supply main pressure exceeds 60psi (413 kPa) to reduce it to 50psi (345 kPa) or lower. The water pressure reducing valve shall be constructed using Lead Free\* materials. Lead Free\* regulators shall comply with state codes and standards, where applicable, requiring reduced lead content. Provision shall be made to permit the bypass flow of water back through the valve into the main when pressures, due to thermal expansion on the outlet side of the valve, exceed the pressure in the main supply. Pressure reducing valves with built-in bypass check valves and strainer will be acceptable. Approved valves shall comply with ASSE 1003. Valve shall be a Watts Series LFN223B or LFN223BS (with strainer).



\*The wetted surface of this product contacted by consumable water contains less than 0.25% of lead by weight.

Disc holder removable for replacement of

disc without dismantling the valve

no special tools required.

- \*\*A water saving test program concluded that reducing the supply pressure from 80-50psi (551-345 kPa) resulted in a water savings of 30%.
- \*\*\*The bypass feature will not prevent the pressure relief valve from opening on the hot water supply system with pressure above 150psi (10.3 bar).

#### NOTICE

The information contained herein is not intended to replace the full product installation and safety information available or the experience of a trained product installer. You are required to thoroughly read all installation instructions and product safety information before beginning the installation of this product.

#### NOTICE

Inquire with governing authorities for local installation requirements



#### Models

 $2\frac{1}{2}$ " LFN223M2-B NPT threaded female inlet x NPT threaded

female outlet

3" LFN223M1-B NPT threaded female inlet x NPT threaded

female outlet

21/2" LFN223M2-BS NPT threaded female inlet with strainer x

NPT threaded female outlet

3" LFN223M1-BS NPT threaded female inlet with strainer x

NPT threaded female outlet

For 1/2"-21/2" threaded connections, refer to literature ES-LF223. For 3" flanged connections, refer to literature ES-LF223F.

### **Materials**

Body: Lead Free\* cast copper silicon alloy
Seat: Replaceable stainless steel alloy
Strainer Screen: Stainless steel (model LFN223S)

Diaphragm: Reinforced Buna-N

Valve Disc: EPDM

## Pressure - Temperature

Temperature Range: 33°F - 160°F (0.5°C - 71°C) Maximum Working Pressure: 300psi (20.7 bar)

Adjustable Reduced Pressure Range: 25 - 75psi (172 - 517 kPa)

Standard Reduced Pressure Setting: 50psi (345 kPa)

#### **Standards**









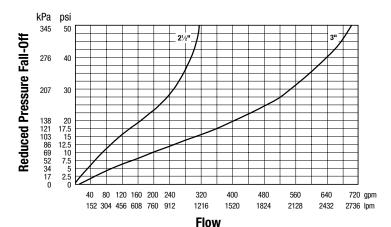
Both 2%" and 3" are listed to ASSE 1003 through IAPMO (UPC). The 2%" is also listed to ASSE 1003 through ASSE.

Both 21/2" and 3" are listed to NSF 61-G

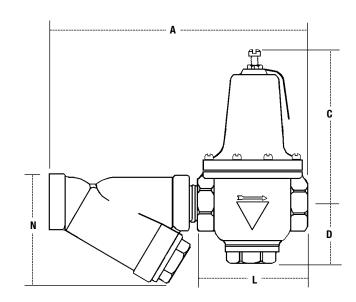
#### **Options**

HP High pressure range 75 – 125psi (172 – 862 kPa)  $2\frac{1}{2}$ " HP, LP, G and GC options 3" HP option

# Capacity



I.P. = 83 psi, R.P. = 50 psi Lockup



# Dimensions - Weights

SIZE	DIMENSIONS								WEIGHT					
	A (LFN:	223BS)	(	C D L		_	N (LFN223BS)		LFN223B		LFN223BS			
in.	in.	mm	in.	mm	in.	mm	in.	mm	in.	mm	lbs.	kgs	lbs.	kgs
21/2	17	432	10¾	273	27/8	73	71//8	200	5	127	30	13.6	44	20.0
3	203/4	527	123/4	324	41//8	105	10½	267	63/4	172	71	32.2	95	43.0



ES-LFN223B 1921 © 2019 Watts