
Series 767FR/LF767FR

Anti-Siphon Pressure Vacuum Breaker featuring Replaceable Seats

Sizes: ½"- 2" (15-50mm)



Function: To protect the potable water supply from backflow from a non-potable source due to a drop in supply.

Protection: Pressure i.e. backsiphonage

Installation Instructions

Requirements:

- 1. Install 12" (300mm) above highest point of downstream piping.
- 2. Install bonnet side up and allow for accessibility for testing/service.
- 3. Install where discharge or spillage is not objectionable.
- 4. Do not undersize supply or oversize the valve in relation to demand.
- 5. Do not install where backpressure can occur.
- 6. Protect from extended freezing.
- 7. ASSE Standard 1020 requires that the atmospheric vent valve remains open until the valve bodypressure exceeds 1 lb. Until this pressure is reached, some amount of spillage will occur at the atmospheric vent. In order to minimize this leakage on start-up, close the downstream shutoff valve and open inlet shutoff valve quickly

Recommended Service:

- 1. Test periodically as required by local jurisdictional authorities.
- 2. Open test cocks to drain in cold climates if only operated seasonally.
- 3. **Replace** rubber goods every 5 years.

Pressure-Temperature:

Working Temp: 33°F-140°F (0.5°C-60°C)

Max. Pressure 150psi (10.3 bar) Min. Pressure 15psi (103kPa)

IMPORTANT: INQUIRE WITH GOVERNING AUTHORITIES FOR LOCAL INSTALLATION REQUIREMENTS

CALIFORNIA PROPOSITION 65 WARNING

WARNING: This product contains chemicals known to the State of California to cause cancer and birth defects or other reproductive harm. (California law requires this warning to be given to customers in the State of California.)

For more information: www.watts.com/prop65

Limited Warranty: FEBCO warrants each product to be free from defects in material and workmanship under normal usage for a period of one year from the date of original shipment. In the event of such defects within the warranty period, the Company will, at its option, replace or recondition the product without charge.

THE WARRANTY SET FORTH HEREIN IS GIVEN EXPRESSLY AND IS THE ONLY WARRANTY GIVEN BY THE COMPANY WITH RESPECT TO THE PRODUCT. THE COMPANY MAKES NO OTHER WARRANTIES, EXPRESS OR IMPLIED. THE COMPANY HEREBY SPECIFICALLY DISCLAIMS ALL OTHER WARRANTIES, EXPRESS OR IMPLIED, INCLUDING BUT NOT LIMITED TO THE IMPLIED WARRANTIES OF MERCHANTABILITY AND FITNESS FOR A PARTICULAR PURPOSE.

The remedy described in the first paragraph of this warranty shall constitute the sole and exclusive remedy for breach of warranty, and the Company shall not be responsible for any incidental, special or consequential damages, including without limitation, lost profits or the cost of repairing or replacing other property which is damaged if this product does not work properly, other costs resulting from labor charges, delays, vandalism, negligence, fouling caused by foreign material, damage from adverse water conditions, chemical, or any other circumstances over which the Company has no control. This warranty shall be invalidated by any abuse, misuse, misapplication, improper installation or improper maintenance or alteration of the product.

Some States do not allow limitations on how long an implied warranty lasts, and some States do not allow the exclusion or limitation of incidental or consequential damages. Therefore the above limitations may not apply to you. This Limited Warranty gives you specific legal rights, and you may have other rights that vary from State to State. You should consult applicable state laws to determine your rights. SO FAR AS IS CONSISTENT WITH APPLICABLE STATE LAW, ANY IMPLIED WARRANTIES THAT MAY NOT BE DISCLAIMED, INCLUDING THE IMPLIED WARRANTIES OF MERCHANTABILITY AND FITNESS FOR A PARTICULAR PURPOSE, ARE LIMITED IN DURATION TO ONE YEAR FROM THE DATE OF ORIGINAL SHIPMENT.

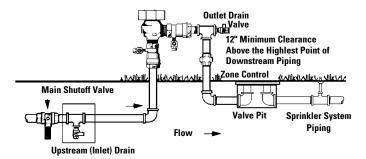




Freeze Protection Guidelines

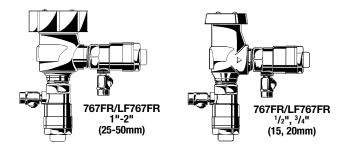
Purging of a PVB Assembly with Pressurized Air

- 1. Close main shutoff valve.
- Open upstream drain, test cocks and isolation ball valves to depressurize line.
- 3. Purge with pressurized line.
- Leave test cocks and isolation ball valve handles in 45° angle to drain ball valves and prevent casting damage.



Servicing the Vacuum Breakers

Internal parts can be removed, repaired or inspected without removing the valve from the piping.



Disassembly

- 1. Shut off the supply pressure and drain the valve.
- 2. Remove the two hood screws and the hood.
- 3. Place a wrench on the parallel flats of bonnet and stem assembly. Turn counter clockwise and remove.
- 4. Remove the vent assembly.
- 5. Press down on the spring retainer and disengage it from the retaining lugs. Then turn 90° and remove.
- Remove the spring retainer and spring. Note that the large diameter of the spring is down on the guide assembly.
- 7. Remove the check disc holder and guide assembly.
- 8. Disassemble the check disc holder assembly.

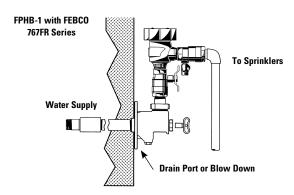
Reassembly

Reassemble in the reverse order utilizing the new parts from the repair kit.



Using FPHB-1 Hydrant

Note: PVB's must be installed a minimum of 12" (300mm) above the highest point of water in the sprinkler system.



Repair Kits 1/2"- 2" (15-50mm)

ORDERING CODE	MODEL	SIZE	
		in	mm
Check Kits			
0710590	RK 767FR CK	1/2, 3/4	15, 20
0710591	RK 767FR CK	1	25
0710592	RK 767FR CK	11/4 - 2	32 - 50

Kits consist of: Check disc assembly (disc & disc holder). Bonnet 0-ring and Check Spring.

Vent Float Kits

0710593	RK 767FR V	1/2, 3/4	15, 20
0710594	RK 767FR V	1	25
0710595	RK 767FR V	11/4 - 2	32 - 50

Kits consist of: Float vent disc assembly (vent float, seal & spring) and Bonnet 0-ring.

Bonnet Assembly Kits

	-		
0710596	RK 767FR B	1/2, 3/4	15, 20
0710597	RK 767FR B	1	25
0710598	RK 767FR B	11/4 - 2	32 - 50

Kits consist of: Bonnet, Bonnet O-ring, Vent spring, hood & hood screws.

Rubber Parts Kits

0710599	RK 767FR RT	1/2, 3/4	15, 20
0710600	RK 767FR RT	1	25
0710601	RK 767FR RT	11/4 - 2	32 -50

Kits consist of: Vent disc, Check disc and Bonnet O-ring

Seat Kits

0710602	RK 767FR S	1/2, 3/4	15, 20
0710603	RK 767FR S	1	25
0710604	RK 767FR S	11/4 - 2	32 - 50

Kits consists of: Seat, Seat O-ring and Bonnet O-ring.

FEBCO reserves the right to change or modify product design, construction, specifications, or materials without prior notice and without incurring any obligation to make such changes and modifications on FEBCO products previously or subsequently sold.



ISO 9001-2000 CERTIFIED