Engineering Specification

Job Name	Contractor
Job Location	Approval
Engineer	Contractor's P.O. No.
Approval	Representative

Series 5000SS

Reduced Pressure Detector Assemblies

Sizes: 21/2" - 6"


The SilverBullet™ Series 5000SS Reduced Pressure Detector Assemblies are designed to protect drinking water supplies from dangerous cross-connections in accordance with national plumbing codes and water authority requirements for non-potable service applications such as irrigation, fireline, or industrial processing. Used in health hazard applications.

Features

- Stainless steel construction provides long term corrosion resistance and maximum strength
- Stainless steel body is light weight reducing installation and shipping costs
- Short end to end dimensions makes retrofit easy
- Bottom mounted relief valve reduces clearance requirements when installed against an outside wall
- Cam-check valves provides maximum flow at low pressure drop
- No special tools required for servicing
- Compact construction allows for smaller enclosures
- Stainless steel relief valve features a balanced rolling diahragm to eliminate sliding seals and lower maintenance costs
- Detects underground leaks and unauthorized water use
- GPM or CFM meter available

Specifications

A Reduced Pressure Detector Assembly shall be installed at each cross-connection to prevent backsiphonage and backpressure of hazardous materials into the potable water supply. The assembly shall consist of a pressure differential relief valve located in a zone between two positive seating cam-check valves. The main valve body shall be manufactured from 300 Series stainless steel for corrosion resistance. The cam-check valves shall be of thermoplastic construction with stainless steel hinge pins, cam arm, and cam bearing. The cam-check valve shall utilize a single torsion spring design to minimize pressure drop through the assembly. The cam-check valves shall be modular and shall seal to the main valve body by the use of an O-ring. There shall be no brass or bronze parts used within the cam-check assembly or relief valve. The use of seat screws to retain the check valve seat is prohibited. All internal parts shall be accessible through a single cover on the valve assembly securely held in place by a two-bolt grooved coupling. The differential relief valve shall be of stainless steel construction and shall utilize a rolling diaphragm and no sliding seals. The relief valve shall be



bottom mounted and supplied with a steel reinforced sensing hose. The assembly shall include two resilient shutoff valves and four ball type test cocks and a hydraulically balanced by-pass line. The bypass line shall include a meter, small diameter reduced pressure zone assembly and isolation valves. The bypass reduced pressure assembly shall have a single bolted on cover and top mounted test cocks. The assembly shall be an Ames Fire & Waterworks Series 5000SS.

Available Models

Suffix:

LG — less gates

OSY — UL/FM outside stem and yoke resilient seated gate valves

*OSY FxG — flanged inlet gate connection and grooved outlet gate connection

*OSY GxF — grooved inlet gate connection and flanged outlet gate connection

*OSY GxG — grooved inlet gate connection and grooved outlet gate connection

3/4" Bypass Line:

CFM — cubic feet per minute meter

GPM - gallons per minute meter

LM — less meter

Available with grooved NRS gate valves — consult factory* Post indicator plate and operating nut available — consult factory* *Consult factory for dimensions

NOTICE

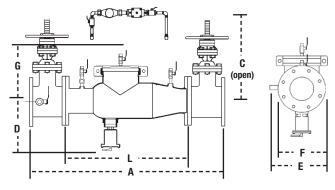
The information contained herein is not intended to replace the full product installation and safety information available or the experience of a trained product installer. You are required to thoroughly read all installation instructions and product safety information before beginning the installation of this product.



Materials

- All internal metal parts: 300 Series stainless steel
- Main valve body: 300 Series stainless steel
- Check assembly: Noryl[®]
- Flange dimension in accordance with AWWA Class D

Dimensions - Weights



Pressure — Temperature

Temperature Range: 33°F – 110°F (0.5°C – 43°C) Maximum Working Pressure: 175 psi (12.1 bar)

Standards

AWWA C511-92

Approvals









Horizontal

NOTICE

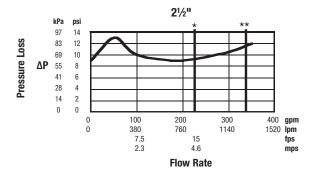
Inquire with governing authorities for local installation requirements

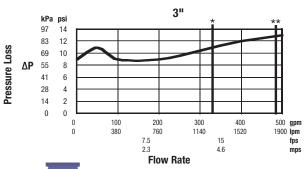
Noryl® is a registered trademark of SABIC Global Technologies B.V.

SIZE	DIMENSIONS													WEIGHTS				
	A		C (OSY)		D E		E	F		G		L		with Gate		without Gates		
in.	in.	mm	in.	mm	in.	mm	in.	mm	in.	mm	in.	mm	in.	mm	lbs.	kgs.	lbs.	kgs.
21/2	37	940	16%	416	10½	267	121/2	318	7	178	10	254	22	559	170	77	61	28
3	38	965	187//8	479	10½	267	13	330	71/2	191	10	254	22	559	205	93	65	29
4	40	1016	223/4	578	10½	267	141/2	368	9	229	10	254	22	559	270	122	67	30
6	481/2	1232	301//8	765	11½	292	15½	394	11	279	1111/2	292	271/2	699	405	184	105	48

Capacity

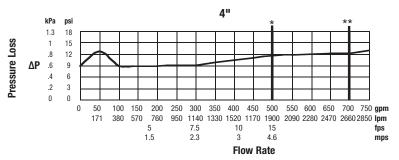
*UL Rated **UL Tested

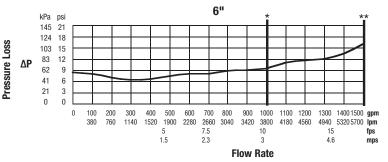




A WARNING

It is illegal to use this product in any plumbing system providing water for human consumption, such as drinking or dishwashing, in the United States. Before installing standard material product, consult your local water authority, building and plumbing codes.







A WATTS Brand

USA: Backflow Tel: (978) 689-6066 • Fax: (978) 975-8350 • AmesFireWater.com **USA: Control Valves** Tel: (713) 943-0688 • Fax: (713) 944-9445 • AmesFireWater.com

Canada: Tel: (888) 208-8927 • Fax: (905) 481-2316 • AmesFireWater.ca

Latin America: Tel: (52) 55-4122-0138 • AmesFireWater.com