





Water Tempering Innovation Since 1891

#### HYDROPANEL II SHOWER SYSTEMS



**SERIES 4 1 0** Contains concealed pressure-balancing mixing valve. For heavy duty usage.

MODEL NUMBER 450-0420



**SERIES e 4 2 0** Contains concealed combination T/P mixing valve. For heavy duty usage.

**MODEL NUMBER 450-4200** See back page for complete product listings.



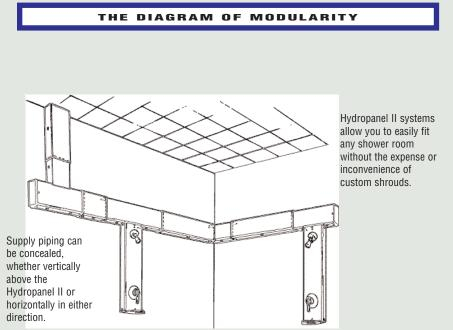
SERIES e 7 0 0 Contains concealed combination T/P mixing valve. For normal usage.

MODEL NUMBER 450-7100

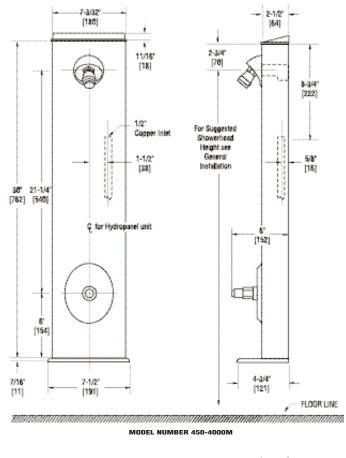


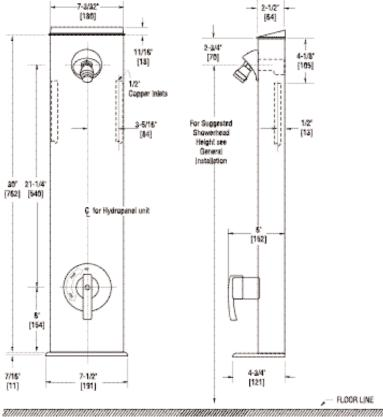
SERIES 900 Contains concealed pressure-balancing mixing valve. For normal usage.

MODEL NUMBER 450-4002



#### D R 0 N Ξ н Y A М 0 D U L A R D U R Α B Ε





MODEL NUMBER 450-4000

Where in-wall piping does not exist or is impractical, specify Hydropanel II concealed shower systems. Designed for complete shower room or single shower installations, the Hydropanel II is an attractive, single unit stainless steel shower system.



MODEL NUMBER 450-4103

Fixed-position (shown below) and ball-joint swivel showerheads are available. Both are vandal resistant and feature adjustable spray patterns.

Handheld showers are also available and include a 18" (457mm) slidebar for flexible positioning. Handheld showers meet ADA requirements.



# HYDROGUARD ESP ELECTRONIC SENSOR

Available in infrared and electronic soft touch models, ESP Hydropanel II shower systems combine Hydropanel II convenience with electronic sensor plumbing. Both infrared and soft touch models arrive with the sensor assembly pre-mounted and solenoid pre-piped in the panel, so special *ADA Compliant.* openings are unnecessary in shower area walls.

*Infrared* ESP Hydropanel II shower systems rely on infrared technology to sense the presence of a user and to immediately turn on a water supply. The shower automatically shuts off when the bather steps out of the invisible beam of infrared light or when the maximum run time is reached.



#### INFRARED SENSOR

With a pre-mounted infrared sensor assembly and pre-piped solenoid, the ESP infrared Hydropanel II offers true "touchless" operation for years of trouble-free operation. All Hydroguard ESP Piezo Shower Systems comply with ADA requirements.

MODEL NUMBER 450-5000

Soft Touch ESP Piezo Hydropanel II shower systems also rely on sensor technology - but in a slightly different way. Hydroguard ESP Piezo showers are not mechanical. The merely activates proximity soft touch а sensor, which sends an electronic pulse to the solenoid valve signalling it to open (or close), allowing tempered water to flow to the showerhead. Once the shower is activated, it can run its full timed cycle, or the soft touch can be depressed again to shut off the shower. Programming locks repeat cycling to prevent the damaging effects of water hammer. Piezo soft touch showers can be used with individual control boxes or the group control box, which allows centralized control of up to 8 showers and customization of timing.



#### SOFT TOUCH PROXIMITY

With a pre-mounted ESP Piezo soft touch sensor and pre-piped solenoid, the ESP Piezo Hydropanel II ensures years of trouble-free operation. Piezo soft touch showers are also available with a handshower and glide bar option.

MODEL NUMBER 450-5100

Dirt and water slide off chrome-plated, tilted end cap.

Single unit stainless steel panel with easy-to-access, prefabricated shower system components.

Concealed mixing valves: pressure-balancing, thermostatic, metering, and solenoid valves

Single handle lever control meets ADA requirements†.



Optional stainless steel soap dish.

Valve face plate with color indication\*.

Vandal-resistant

fasteners.

Adjustable

showerhead —

or handshower.

Concealed

copper piping.

fixed or ball-

ioint swivel

(pictured)

MODEL NUMBER 450-4002

\* Not applicable for ESP infrared or Piezo models † Infrared, Piezo, 410, e420 and e700 series models also meet ADA requirements.

Special Hydropanel II shower systems are built and priced upon application. When we designed our Hydropanel II concealed shower systems for areas where in-wall piping does not exist, we created them with this paradox in mind: Every shower room is different, every shower room is the same.

*Modularity.* Each shower room has different requirements, and that's the reason for Hydropanel II's modular design. With so many options in stock, it's as if you can design a custom Hydropanel II. The modularity of the Hydropanel II allows it to conceal all vertical and horizontal piping no matter the configuration or the spacing between shower panels. Modular components include: • Shower panel end cap with removable piping passage

> HYDROPANEL II Shower Systems Think Powers For Showers.

• Interlocking shroud extensions in a variety of sizes • Shrouding that installs vertically or horizontally.

*ADA Compliance.* Hydroguard ESP showers and faucets are designed to comply with the accessibility requirements of the Americans with Disabilities Act — for both retrofit and new construction.

*Durability.* Every institutional shower room in existence requires durable shower systems. With stainless steel shrouds, vandalresistant fasteners, and commercial grade mixing valves, Powers Hydropanel II stands up to the tough punishment dealt out in schools, factories, healthcare facilities, healthclubs, and older, remodeled buildings.

older, remodeled buildings.

Convenience. Every shower room demands systems that are easy to install, service, and clean. The Hydropanel II's prepiped panel installs quickly with just three screws. Adaptors and shroud extensions are modular for fast installation and servicing. Our exclusive mixing valve options resist lime and dirt to minimize maintenance. And the streamlined panel design is easier to clean and keep clean.

# ORDERING INFORMATION

All components of Hydropanel II are backed by a limited warranty against product defects.

### HYDROPANEL II with HydroGuard® 410 Pressure Balancing Valves with Metal Lever Handle

| MODEL    | DESCRIPTION                       |
|----------|-----------------------------------|
| 450 0416 | Fixed showerhead & soap dish      |
| 450 0417 | Fixed showerhead, less soap dish  |
| 450 0418 | Swivel showerhead & soap dish     |
| 450 0419 | Swivel showerhead, less soap dish |
| 450 0420 | Hand shower & soap dish           |
| 450 0421 | Hand shower, less soap dish       |

### HYDROPANEL II with HydroGuard® e420 Combination T/P Mixing Valves with Metal Lever Handle

| MODEL    | DESCRIPTION                       |
|----------|-----------------------------------|
| 450 4210 | Fixed showerhead & soap dish      |
| 450 4211 | Fixed showerhead, less soap dish  |
| 450 4212 | Swivel showerhead & soap dish     |
| 450 4213 | Swivel showerhead, less soap dish |
| 450 4214 | Hand shower & soap dish           |
| 450 4215 | Hand shower, less soap dish       |

# HYDROPANEL II with Biltmore 900 Pressure Balancing Valves with Metal Lever Handle

| MODEL     | DESCRIPTION   |
|-----------|---|
| 450 4000  | Fixed showerhead & soap dish                        |
| 450 4001  | Fixed showerhead, less soap dish                    |
| 450 4002  | Swivel showerhead & soap dish                       |
| 450 4003  | Swivel showerhead, less soap dish                   |
| 450 4004  | Professional hand shower, slide bar & soap dish     |
| 450 4005  | Professional hand shower, slide bar, less soap dish |
| 450 4006  | Deluxe hand shower, slide bar & soap dish           |
| OPTION:   |   |
| SUFFIX M  | Metering Valve (replaces pressure balancing valve)  |
| SUFFIX MP | Metering Valve with pressure balancing valve        |

#### HYDROPANEL II with Series e700 Combination T/P Mixing Valves

| MODEL              | MODEL                | DESCRIPTION  |
|--------------------|----------------------|--|
| 450 7050           | 450 7100             | Fixed showerhead & soap dish                                       |
| 450 7051           | 450 7101             | Fixed showerhead, less soap dish                                   |
| 450 7052           | 450 7102             | Swivel showerhead & soap dish                                      |
| 450 7053           | 450 7103             | Swivel showerhead, less soap dish                                  |
| 450 7054           | 450 7104             | Professional hand shower, slide bar & soap dish                    |
| 450 7055           | 450 7105             | Professional hand shower, slide bar, less soap dish                |
| 450 7056           | 450 7106             | Deluxe hand shower, slide bar & soap dish                          |
| 450 7057           | 450 7107             | Deluxe hand shower, slide bar & less soap dish                     |
| 450 7058           | 450 7108             | Professional hand shower, slide bar, fixed showerhead & soap dish  |
| 450 7059           | 450 7109             | Professional hand shower, slide bar, swivel showerhead & soap dish |
| WITH ABS<br>HANDLE | WITH METAL<br>HANDLE |  |

#### HYDROPANEL II ESP Sensor & Piezo Showers

| h |
|---|
|   |
|   |
|   |
| ÷ |

ESP HYDROPANEL shower systems can be specified in numerous product feature combinations. Please refer to price list CPL for a complete listing.

#### SPECIAL HYDROPANEL II SHOWER SYSTEMS ARE BUILT AND PRICED UPON APPLICATION.



© April 2004 Powers, a division of Watts Water Technologies, Inc. USA Office Phone: 1-800.669.5430 • Canada Office Phone: 1-888.208.8927 www.powerscontrols.com

## HYDROPANEL II Modular Shrouding System

| HYDRUPANEL II Modular Shrouding System |                             |  |
|--|-----------------------------|--|
| MODEL                                  | DESCRIPTION                 |  |
| 450 4040                               | Horizontal adaptor kit, 16" |  |
| 450 4041                               | Horizontal adaptor kit, 24" |  |
| 450 4042                               | Horizontal adaptor kit, 48" |  |
| 450 4043                               | Overlay shroud kit, 8"      |  |
| 450 4044                               | Overlay shroud kit, 13"     |  |
| 450 4045                               | Overlay shroud kit, 16"     |  |
| 450 4046                               | Overlay shroud kit, 18"     |  |
| 450 4047                               | Overlay shroud kit, 23"     |  |
| 450 4048                               | Overlay shroud kit, 28"     |  |
| 450 4050                               | Extension shroud kit, 6"    |  |
| 450 4051                               | Extension shroud kit, 24"   |  |
| 450 4049                               | Corner shroud kit, 10"      |  |
| 450 4015                               | Corner end cap              |  |
| 450 4011                               | End cap kit                 |  |
|  |                             |  |

# HYDROPANEL II

| Accessible Systems with Diverter |   |  |
|----------------------------------|---|--|
| MODEL                            | DESCRIPTION   |  |
| 450 4103                         | HYDROPANEL II with fixed<br>showerhead, hand shower,<br>diverter, 900 Series PE valve                         |  |
| 450 4104                         | HYDROPANEL II with fixed<br>showerhead, hand shower,<br>diverter, 410 Series PE valve                         |  |
| 450 4105                         | HYDROPANEL II with fixed<br>showerhead, hand shower,<br>diverter, e420 Series combination T/P<br>mixing valve |  |