Job Name	Contractor
Job Location	Approval
Engineer	Contractor's P.O. No.
Approval	Representative

LEAD FREE*

HydroGuard® XP Master

Tempering Valves Supply Fixture

Series LFMM430 Bottom Inlets/Bottom Outlet -


Recessed Cabinet

Features

- Features Lead Free* construction to comply with Lead Free* installation requirements.
- Paraffin-based advanced thermal actuation technology to sense and adjust outlet temperature
- Dirt and lime resistant poppet and seat design
- Virtual shutoff if supply pressure fails
- Vandal-resistant locking mechanism to secure temperature setting
- Stainless steel or white painted cabinets
- · Factory tested valve and piping
- Rotatable union triple-duty checkstops with filters, dial-thermometer, ball valve
- Rough bronze and chrome finishes

Specifications

Listing/Compliance-Valve Only..... ASSE 1017, CSA B125









Advanced Thermal Activation

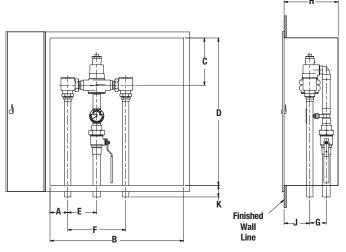
- * The wetted surface of this product contacted by consumable water contains less than 0.25% of lead by weight.
- ** With equal pressure
- *** Minimum flow when the valve is installed at or near hot water source w/
 recirculated tempered water with a properly sized continuously operating
 recirculating pump
- **** Note: Low limit cannot be less than the cold water temperature. For best operation, hot water should be at least 5°F (3°C) above desired set point.

Capacity

Flow Capacity at 50-50 Mixed Ratio								
		Pressure Drop Across Valve						
Model	Min. Flow to ASSE 1017	Cv	5 psi (34 kPa)	10 psi (69 kPa)	20 psi (69 kPa)	30 psi (207 kPa)	45 psi (310 kPa)	60 psi (414 kPa)
LFMM431	3 gpm	6.32	14 gpm	20 gpm	28 gpm	35 gpm	42 gpm	49 gpm
LFIVIIVI43 I	11 lpm		53 lpm	76 lpm	106 lpm	132 lpm	159 lpm	185 lpm
LFMM432	4 gpm	9.49	21 gpm	30 gpm	42 gpm	52 gpm	64 gpm	74 gpm
LFIVIIVI432	15 lpm		80 lpm	114 lpm	159 lpm	197 lpm	242 lpm	280 lpm
LFMM433 5 gpm	5 gpm	16.44	37 gpm	52 gpm	74 gpm	90 gpm	110 gpm	127 gpm
LFIVIIVI433	19 lpm		140 lpm	197 lpm	280 lpm	341 lpm	416 lpm	481 lpm
LEMMADA	7 gpm	01.50	48 gpm	68 gpm	96 gpm	118 gpm	144 gpm	167 gpm
LFMM434	26 lpm	21.50	182 lpm	257 lpm	363 lpm	447 lpm	545 lpm	632 lpm
LFMM435	10 gpm	04.00	69 gpm	98 gpm	139 gpm	170 gpm	208 gpm	240 gpm
	38 lpm	31.00	261 lpm	371 lpm	526 lpm	644 lpm	787 lpm	908 lpm



Dimensions

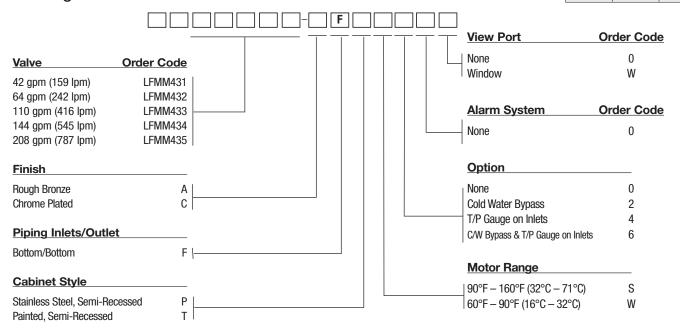


Valve	Α	В	C	D	Е	F	G	Н	J	K
LFMM431	3-1/2"	20"	9-1/4"	24"	4-5/8"	9-1/4"	2-5/8"	9"	4-1/2"	2"
	(89)	(508)	(235)	(610)	(117)	(235)	(67)	(229)	(114)	(50)
LFMM432	3-1/2"	20"	9-1/4"	24"	4-5/8"	9-1/4"	2-¾"	9"	4-1/2"	2"
	(89)	(508)	(229)	(610)	(117)	(235)	(70)	(229)	(114)	(50)
LFMM433	3-7/8"	29"	10-1/4"	32"	6-1/4"	12-1/2"	3-3/8"	12"	5-7/8"	2-1/2"
	(98)	(737)	(260)	(813)	(159)	(318)	(86)	(305)	(149)	(64)
LFMM434	3-7/8"	29"	10-1/4"	32"	6-1/4"	12-1/2"	3-5%"	12"	5-7/8"	2-1/2"
	(98)	(737)	(260)	(813)	(159)	(318)	(92)	(305)	(149)	(64)
LFMM435	4-1/8"	38"	13-5%"	38"	7-7/8"	15-¾"	4-1/4"	13"	6"	2-1/2"
	(105)	(965)	(346)	(965)	(200)	(400)	(108)	(330)	(152)	(64)

Note: Dimensions are shown ±½" Dimensions in parentheses are

Valve	Inlets	Outlet
LFMM431	³ / ₄ " (20)	³ ⁄ ₄ " (20)
LFMM432	³ / ₄ " (20)	1" (25)
LFMM433	1-1/4" (32)	1-¼" (32)
LFMM434	1-1/4" (32)	1-½" (40)
LFMM435	2" (50)	2" (50)

Ordering Information



Recirculation Piping Diagram

Please see Piping Diagram Section of this catalog.

Typical Specification — Supply Fixtures

Cabinet Supply Fixture (CSF) shall be factory assembled and tested and include a stainless steel or painted steel cabinet. CSF shall feature a HydroGuard® XP LFMM430 series master-tempering valve with advanced paraffin-based actuation technology. The valves shall be constructed using Lead Free* brass. Lead Free* brass valves shall comply with state codes and standards, where applicable, requiring reduced lead content. CSF shall also include copper piping, ball valve(s) and temperature/ pressure gauge for diagnostics. The tempering valve shall have union checkstops, an outlet temperature range of 90 – 160°F (32 – 71°C) (with lockable means), a single seat design for positive shutoff and an approach temperature of 5°F (3°C). Valve shall be ASSE 1017 listed and CSA certified. Minimum flows to ASSE 1017 shall be LFMM431 (3.0 gpm, 11 lpm), LFMM432 (4.0 gpm, 15 lpm), LFMM433 (5.0 gpm, 19 lpm), LFMM434 (7.0 gpm, 26 lpm), LFMM435 (10.0 gpm, 38 lpm). Valve shall be a Powers model ________. All alternatives must have written approval prior to bidding.



A WATTS Brand

USA: Tel: (800) 669-5430 • Fax: (847) 229-0526 • PowersControls.com

Canada: Tel: (905) 332-4090 • Fax: (905) 332-7068 • PowersControls.ca

Latin America: Tel: (52) 55-4122-0138 • PowersControls.com