Job Name	Contractor
Job Location	Approval
Engineer	Contractor's P.O. No.
Approval	Representative

# LEAD FREE\*

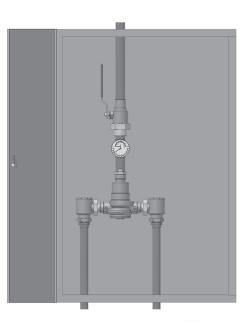
# HydroGuard<sup>®</sup> XP Hi/Lo Master Tempering Valves

Supply Fixture Series LFSH1430 Bottom Inlets/Top Outlet — Wall Mounted Cabinet

#### Features

- Features Lead Free\* construction to comply with Lead Free\* installation requirements.
- Paraffin-based advanced thermal actuation technology to sense and adjust outlet temperature
- Dirt and lime resistant poppet and seat design
- Virtual shutoff if supply pressure fails
- Vandal-resistant locking mechanism to secure temperature setting
- Stainless steel or white painted cabinets
- Factory tested valve and piping
- Rotatable union triple-duty checkstops with filters, dial-thermometer, ball valve
- Rough bronze and chrome finishes

### **Specifications**





Advanced Thermal Activation

\* The wetted surface of this product contacted by consumable water contains less than one quarter of one percent (0.25%) of lead by weight.
\*\* With equal pressure

- \*\*\* Minimum flow when the valve is installed at or near hot water source w/ recirculated tempered water with a properly sized continuously operating recirculating pump
- \*\*\*\* Note: Low limit cannot be less than the cold water temperature. For best operation, hot water should be at least 5°F (3°C) above desired set point.

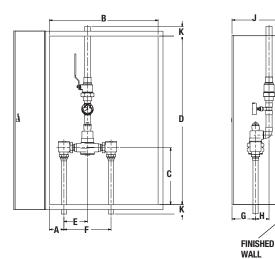
# Capacity

Flow Capacity at 50-50 Mixed Ratio								
		Pressure Drop Across Valve						
Model	Min. Flow	C	5 psi	10 psi	20 psi	30 psi	45 psi	60 psi
INIOUEI	to ASSE 1017	Cv	(34 kPa)	(69 kPa)	(138 kPa)	(207 kPa)	(310 kPa)	(414 kPa)
LFSH1432	1 gpm	8.54	19 gpm	27 gpm	38 gpm	47 gpm	57 gpm	66 gpm
	4 lpm	0.04	72 lpm	102 lpm	144 lpm	178 lpm	216 lpm	250 lpm
LFSH1434	1 gpm	19.00	42 gpm	60 gpm	85 gpm	104 gpm	127 gpm	147 gpm
LL2U1424	4 lpm	19.00	159 lpm	227 lpm	322 lpm	394 lpm	481 lpm	556 lpm
LFSH1435	5 gpm	30.00	67 gpm	95 gpm	134 gpm	164 gpm	201 gpm	232 gpm
	19 lpm	30.00	254 lpm	360 lpm	507 lpm	621 lpm	761 lpm	878 lpm

Powers product specifications in U.S. customary units and metric are approximate and are provided for reference only. For precise measurements, please contact Powers Technical Service. Powers reserves the right to change or modify product design, construction, specifications, or materials without prior notice and without incurring any obligation to make such changes and modifications on Powers products previously or subsequently sold.



#### Dimensions

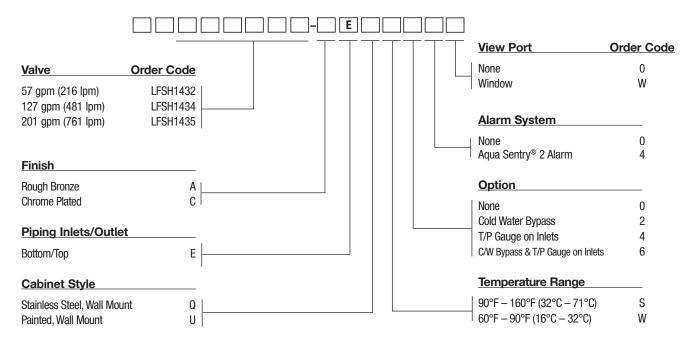


Valve	Α	В	C	D	Е	F	G	H	J	K
LFSH1432	3-1⁄2"	20"	9-1⁄4"	36"	4-5⁄8"	9-1⁄4"	4-5⁄8"	2-¾"	9"	2"
	(89)	(508)	(235)	(914)	(117)	(235)	(117)	(70)	(229)	(51)
LFSH1434	3-1/8"	29"	10-¼"	45"	6-1⁄4"	12-1⁄2"	5-1/8"	3-5⁄8"	12"	2-1⁄2"
	(98)	(737)	(260)	(1143)	(159)	(318)	(149)	(92)	(305)	(64)
LFSH1435	4-1⁄8"	38"	13-5⁄8"	55-¾"	7-1/8"	15-¾"	6"	4-1⁄4"	13"	2-1⁄2"
	(105)	(965)	(346)	(1416)	(200)	(400)	(152)	(108)	(330)	(64)

Note: Dimensions are shown ±½" Dimensions in parentheses are in mm

Valve	Inlets	Outlet
LFSH1432	<sup>3</sup> ⁄4" (20)	1'' (25)
LFSH1434	1-¼" (32)	1-½" (40)
LFSH1435	2'' (50)	2'' (50)

#### **Ordering Information**



### **Recirculation Piping Diagram**

Please see Piping Diagram Section of this catalog.

# **Typical Specification**

Cabinet Supply Fixture (CSF) shall be factory assembled and tested and include a stainless steel or painted steel cabinet. CSF shall feature a HydroGuard<sup>®</sup> XP LFSH1430 series single-valve hi/lo with advanced paraffin-based actuation technology. The valves shall be constructed using Lead Free\* brass. Lead Free\* brass valves shall comply with state codes and standards, where applicable, requiring reduced lead content. CSF shall also include copper piping, ball valve(s) and temperature/pressure gauge for diagnostics. The tempering valve shall have union check stops, an outlet temperature range of 90 – 160°F (32° – 71°C) (with lockable means), a single seat design for positive shutoff and an approach temperature of 5°F (3°C). Minimum flows to ASSE 1017 shall be LFSH1432 (1.0 gpm, 4 lpm), LFSH1434 (1.0 gpm, 4 lpm), LFSH1435 (5.0 gpm, 19 lpm).

Valve shall be a Powers model \_\_\_\_\_. All alternatives must have written approval prior to bidding.



USA: Tel: (800) 669-5430 • Fax: (847) 229-0526 • PowersControls.com Canada: Tel: (905) 332-4090 • Fax: (905) 332-7068 • PowersControls.ca Latin America: Tel: (52) 81-1001-8600 • PowersControls.com