Job Name	Contractor
Job Location	Approval
Engineer	Contractor's P.O. No.
Approval	Representative

LEAD FREE*

HydroGuard® XP Hi/Lo Master Tempering Valves

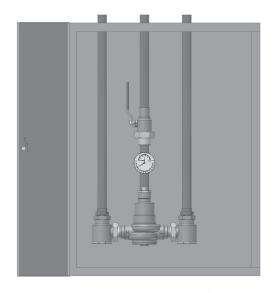
Supply Fixture Series LFSH1430

Top Inlets/Top Outlet — Recessed Cabinet

Features

- Features Lead Free* construction to comply with Lead Free* installation requirements.
- Paraffin-based advanced thermal actuation technology to sense and adjust outlet temperature
- Dirt and lime resistant poppet and seat design
- · Virtual shutoff if supply pressure fails
- Vandal-resistant locking mechanism to secure temperature setting
- Stainless steel or white painted cabinets
- Factory tested valve and piping
- Rotatable union triple-duty checkstops with filters, dial-thermometer, ball valve
- Rough bronze and chrome finishes

Specifications









Advanced Thermal Activation

- *The wetted surface of this product contacted by consumable water contains less than one quarter of one percent (0.25%) of lead by weight.

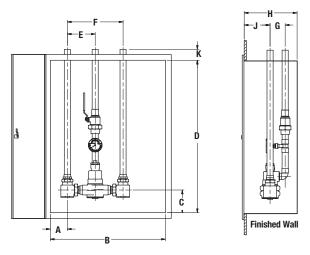
 **With equal pressure
- ***Minimum flow when the valve is installed at or near hot water source w/ recirculated tempered water with a properly sized continuously operating recirculating pump
- ****Note: Low limit cannot be less than the cold water temperature. For best operation, hot water should be at least 5°F (3°C) above desired set point.

Capacity

Flow Capacity at 50-50 Mixed Ratio								
		Pressure Drop Across Valve						
Model	Min. Flow	Cv	5 psi	10 psi	20 psi	30 psi	45 psi	60 psi
Model	to ASSE 1017		(34 kPa)	(69 kPa)	(138 kPa)	(207 kPa)	(310 kPa)	(414 kPa)
LFSH1432	1 gpm	8.54	19 gpm	27 gpm	38 gpm	47 gpm	57 gpm	66 gpm
LI 3111432	4 lpm	0.54	72 lpm	102 lpm	144 lpm	178 lpm	216 lpm	250 lpm
LFSH1434	1 gpm	19.00	42 gpm	60 gpm	85 gpm	104 gpm	127 gpm	147 gpm
ГГЭПТ434	4 lpm	19.00	159 lpm	227 lpm	322 lpm	394 lpm	481 lpm	556 lpm
LFSH1435	5 gpm	30.00	67 gpm	95 gpm	134 gpm	164 gpm	201 gpm	232 gpm
LI 3111433	19 lpm	30.00	254 lpm	360 lpm	507 lpm	621 lpm	761 lpm	878 lpm



Dimensions

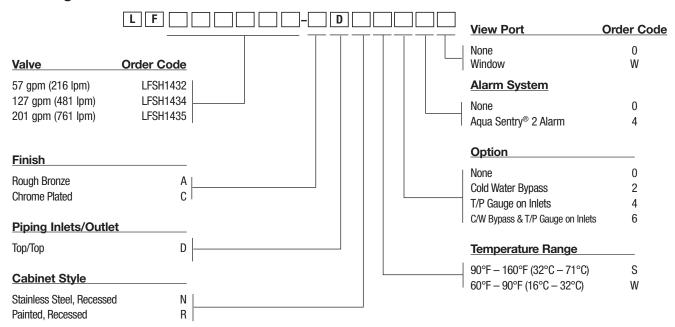


Valve	Α	В	С	D	E	F	G	Н	J	K
LFSH1432	3-7/8"	20"	4-3/4"	26"	4-%"	9-1/4"	2-3/4"	9"	4-1/2"	2"
LF3H1432	(98)	(508)	(121)	(660)	(117)	(235)	(70)	(229)	(114)	(50)
LFSH1434	3-7/8"	26"	4-¾"	34-1/2"	6-1⁄4"	12-1/2"	3-5/8"	12"	5-7/8"	2-1/2"
LF3H1434	(98)	(660)	(120)	(876)	(159)	(318)	(92)	(305)	(149)	(64)
LFSH1435	4-1/2"	32"	6-%"	42"	7-7/8"	15-5/8"	4-1/4"	13"	6"	2-1/2"
LF3H1433	(114)	(813)	(162)	(1067)	(200)	(397)	(108)	(330)	(152)	(64)

Note: Dimensions are shown ±½" Dimensions in parentheses are in mm

Valve	Inlets	Outlet		
LFSH1432	³ ⁄ ₄ " (20)	1" (25)		
LFSH1434	1-¼" (32)	1-½" (40)		
LFSH1435	2" (50)	2" (50)		

Ordering Information



Recirculation Piping Diagram

Please see Piping Diagram Section of this catalog.

Typical Specification

Cabinet Supply Fixture (CSF) shall be factory assembled and tested and include a stainless steel or painted steel cabinet. CSF shall feature a HydroGuard® XP LFSH1430 series single-valve hi/lo with advanced paraffin-based actuation technology. The valves shall be constructed using Lead Free* brass. Lead Free* brass valves shall comply with state codes and standards, where applicable, requiring reduced lead content. CSF shall also include copper piping, ball valve(s) and temperature/pressure gauge for diagnostics. The tempering valve shall have union check stops, an outlet temperature range of 90 – 160°F (32° – 71°C) (with lockable means), a single seat design for positive shutoff and an approach temperature of 5°F (3°C). Minimum flows to ASSE 1017 shall be LFSH1432 (1.0 gpm, 4 lpm), LFSH1434 (1.0 gpm, 4 lpm), LFSH1435 (5.0 gpm, 191 lpm).

Valve shall be a Powers model _____. All alternatives must have written approval prior to bidding.



USA: Tel: (800) 669-5430 • Fax: (847) 229-0526 • PowersControls.com
Canada: Tel: (905) 332-4090 • Fax: (905) 332-7068 • PowersControls.ca
Latin America: Tel: (52) 81-1001-8600 • PowersControls.com

ES-P-SF-LFSH1430-TTRC 1808 © 2017 Powers