Job Name	Contractor
Job Location	Approval
Engineer	Contractor's P.O. No.
Approval	Representative

HydroGuard[®] XP LFSH1434 Quad Valve Supply Fixture Exposed

Features

- Features Lead Free* construction to comply with Lead Free* installation requirements.
- Paraffin-based advanced thermal actuation technology to sense and adjust outlet temperature
- Dirt and lime resistant poppet and seat design
- Virtual shutoff if supply pressure fails
- · Vandal-resistant locking mechanism to secure temperature setting
- Factory tested as a complete unit
- Mounted on heavy-duty welded struts
- Pressure/Temperature Gauges, Ball valves


Specifications

Connections	See ordering information
Maximum Hot Water Supply Temperature	200°F (93°Č)
Minimum Hot Water Supply Temperature**	5°F (3°C) Above Set Point
Minimum Flow***	0.5 gpm (1.9 lpm)
Maximum Operating Pressure	125 psi (861 kPa)
Temperature Adjustment Range****	90 – 160°F (32 – 71°C)
Hot Water Inlet Temperature Range	120 – 180°F (49 – 82°C)
Cold Water Inlet Temperature Range	40 – 80°F (4 – 27°C)
Listing/Compliance (Valve Only)	ASSE 1017, CSA B125

Capacity

		Flo	w Capacit	ty at 50-50	Mixed Ra	atio		
				Pressure	Drop Acr	oss Valve		
Model	Min. Flow	Cv	5 psi	10 psi	20 psi	30 psi	45 psi	60 psi
Model	to ASSE 1017	UV	(34 kPa)	(69 kPa)	(138 kPa)	(207 kPa)	(310 kPa)	(414 kPa)
LFSH1434QV	1 gpm	02.2	186 gpm	263 gpm	373 gpm	456 gpm	559 gpm	645 gpm
LFORT404QV	4 lpm	83.3	704 lpm	996 lpm	1412 lpm	1726 lpm	2116 lpm	2442 lpm

Powers product specifications in U.S. customary units and metric are approximate and are provided for reference only. For precise measurements, please contact Powers Technical Service. Powers reserves the right to change or modify product design, construction, specifications, or materials without prior notice and without incurring any obligation to make such changes and modifications on Powers products previously or subsequently sold.





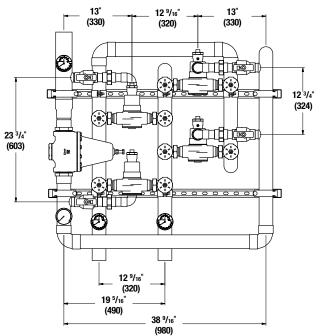
Advanced Thermal Activation

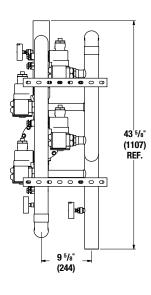
* The wetted surface of this product contacted by consumable water contains less than one quarter of one percent (0.25%) of lead by weight.
** With Equal Pressure

- *** Minimum flow when Hi/Lo valve is installed at or near hot water source recirculating tempered water with a properly sized continuously operating recirculating oump.
- recirculating pump.
 **** Note: Low limit cannot be less than the cold water temperature. For best operation, hot water should be at least 5°F (3°C) above desired set point.



Dimensions





Note: Dimensions are shown ±½" Dimensions in parentheses are in mm

L F S H 1 4 3 4 Q V A E M

Ordering Information

Valve	Inlets	Outlet	Order Code
Quad Valve	2-1⁄2" (65mm)	3" (80mm)	QV
<u>Finish</u>			
Rough Bronze			А
-			
<u>Piping</u>			
Bottom/Top			E
Cabinets			
Exposed, No Cat	binet		М
-			
<u>Alarm</u>			
None			0

Recirculation Piping Diagram

Please see Piping Diagram Section of this catalog.

Typical Specification

Quad Valve Hi/Lo Temperature Control System should include four thermostatic valves capable of maintaining water temperature to within the range of $90 - 160^{\circ}F$ (32 $- 71^{\circ}C$). Valves must compensate for fluctuations due to inlet water temperature changes. The valves shall be constructed using Lead Free* brass. Valves shall comply with state codes and standards, where applicable, requiring reduced lead content. Valves have triple-duty checkstops and must have advanced, paraffin-based thermal actuation technology in order to guarantee a precise control when tested in accordance with ASSE 1017 and CSA B125. Thermostatic valves must be ASSE listed and CSA approved. Quad-valve Hi/Lo system must include PRV, ball valves, pressure/temperature gauges and mounted on heavy-duty metal struts.

The Hi/Lo system shall be of Powers' LFSH1434QV. Any alternate must have a written approval prior to bidding.



USA: Tel: (800) 669-5430 • Fax: (847) 229-0526 • PowersControls.com Canada: Tel: (905) 332-4090 • Fax: (905) 332-7068 • PowersControls.ca Latin America: Tel: (52) 81-1001-8600 • PowersControls.com

0