Rainwater Harvesting - Booster Pump

Contractor
Approval
Contractor's P.O. No.
Representative

D2-BFS-VC Rainwater Control Station

Rainwater Control Stations are packaged skid based systems that integrate filtration, treatment, and control of a commercial rainwater harvesting system in a compact and easily serviceable footprint. The series D2-BFS-VC Rainwater Control Station includes a UL 508a listed control panel with programmable logic controller and 6 inch color touchscreen interface. The programmable logic controller includes additional spare inputs and outputs (I/O) to manage sensors, valves and other non-standard equipment via a customizable sequence of operation. Communication with a building management system is available using Modbus RS-485 or an optional BACnet IP gateway. Rainwater is filtered in two stages using a 50 micron high capacity strainer and 5 micron #2 bag filter. The system is factory assembled and tested on a 304 stainless steel baseplate. Optional disinfection systems are configurable based upon flow rate.

When ordered with a Watts RainCycle booster pump package, variable frequency drives for the pump(s) are provided within the control panel for ease of installation and operation. This system is configured for use with booster pump(s) installed before the Rainwater Control Station.

Features

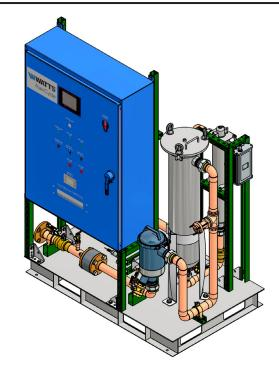
Taq

- Rated for up to 80 GPM and 125 PSI*
- UL 508a control panel with programmable logic controller and 6" color touchscreen interface
- Compact footprint serviceable from two sides
- Single Point Power Connection
- 50 Micron High Capacity Strainer
- 5 Micron #2 Bag Filter
- Modbus RS-485 Building Management Communication
- 1.5 CFM Aeration Compressor
- 304 Stainless Steel Baseplate
- Tank Level and Flow Monitoring

*125 PSI max pressure at booster pump discharge. The pressure drop across the Rainwater Control Station is typically 25 PSI max. Refer to the engineering submittal package for additional information.

NOTICE

The information contained herein is not intended to replace the full product installation and safety information available or the experience of a trained product installer. You are required to thoroughly read all installation instructions and product safety information before beginning the installation of this product.



Configurable Options

- 2" PVC, Copper, or Stainless Steel piping
- Input Voltage (US & Canada)
- Automatic Flushing Strainer
- Filtration Differential Pressure Monitoring
- UV and Chlorine Disinfection
- BACnet IP Building Management Communication
- Secondary Water Supply Flow Monitoring
- Magnetic Flow Meters
- Customized programming, monitoring, and control of additional equipment

A WARNING

Rainwater supplied by Watts rainwater systems is non potable water and is not intended for potable water applications. DO NOT DRINK WATER supplied from Watts rainwater systems and related equipment. Users shall determine the suitability of the product for the intended application before using.

NOTICE

Inquire with governing authorities for local installation requirements

Watts product specifications in U.S. customary units and metric are approximate and are provided for reference only. For precise measurements, please contact Watts Technical Service. Watts reserves the right to change or modify product design, construction, specifications, or materials without prior notice and without incurring any obligation to make such changes and modifications on Watts products previously or subsequently sold.



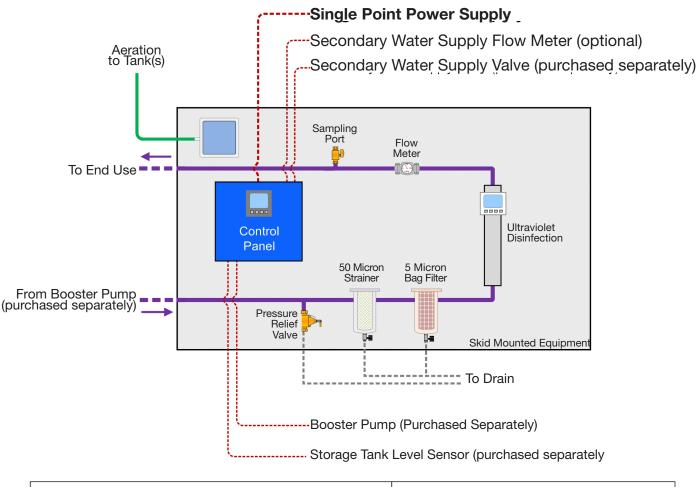
Principles of Operation

Rainwater is filtered using (1) 50 micron high capacity strainer, (1) 5 micron #2 bag filter, and (optional) water disinfection equipment. Water is then discharged to the end use. Isolation valves, pressure relief valve, flow meter, and sampling port are included. The rainwater control station is plumbed using 2" pipe and fittings. A UL508a control panel operates the rainwater control station using a customized sequence of operation based upon the complete system design and equipment selected. Users manage and operate the system through the 6" color touchscreen interface. Building Management System communication is provided using Modbus RS-485 as standard, with optional BACnet IP or other protocols upon special request.

Watts offers a variety of additional equipment including pre-filters, booster pumps, secondary supply valves, flow meters, cistern inlet control valves, diaphragm tanks, and other equipment as necessary for a fully functional rainwater harvesting system. Contact Watts engineering for a comprehensive project submittal package.

Equipment Diagram

(Example diagram of D2-BBS-VC with single ultraviolet disinfection system



NOT FOR CONSTRUCTION	 Electrical	
Valves And Other Appurtenances Have Been Omitted From This Guide. Equipment Configuration May	 Drainage Piping	
Change Based Upon Project Configuration. Contact	Pressurized Rainwater Piping	
Watts Engineering For A Submittal Package.	 Low Pressure Air Tubing	
		1



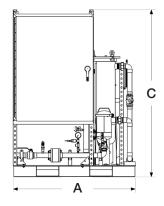
Water Disinfection Selection

Description	Ordering Code	Skid Dimen-
No Rainwater Disinfection	100	sion A
Single Watts SmartStream UV Disinfection System with Intensity Monitoring	100	
25 GPM	211	A
40 GPM	212	А
50 GPM	213	A
Dual Watts SmartStream UV Disinfection Systems with Intensity Monitoring		
80 GPM	222	В
Single Watts SmartStream UV Disinfection System with Intensity Monitoring and Flow Controlled Chlorine Dosing Kit		
25 GPM	311	A
40 GPM	312	A
50 GPM	313	А
Dual Watts SmartStream UV Disinfection Systems with Intensity Monitoring and Flow Controlled Chlorine Dosing Kit		
80 GPM	322	В


Contact Watts Engineering for filtration and disinfection recommendations based upon end use applications.

Ultraviolet (UV) disinfection system flow ratings are based upon 30mJ/cm2. 40mJ/cm2 upsizing available.

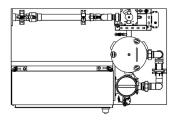
Dimensions



Front View



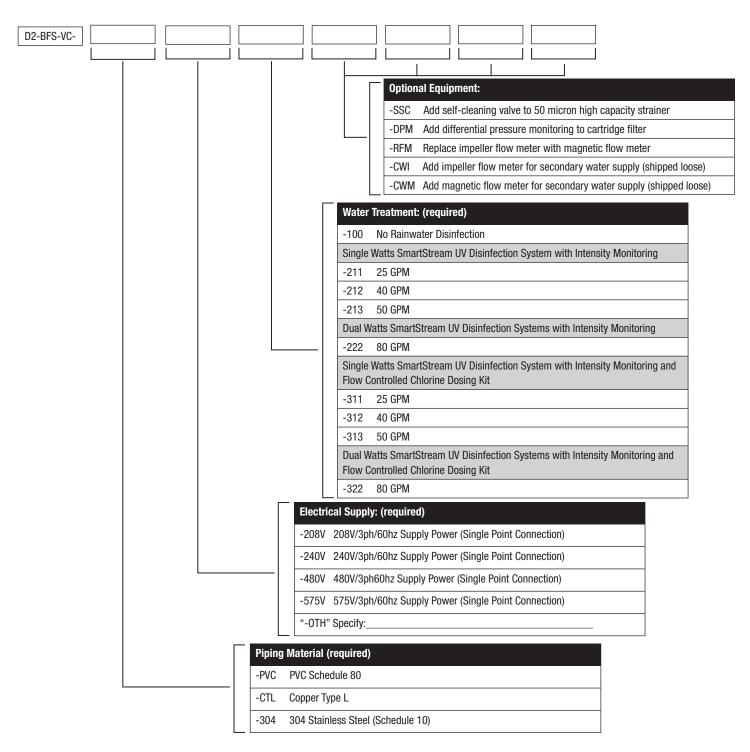
Side View



Top View

Skid Dimensions	А	В	C
Skid Size A	34	55	75
Skid Size B	34	78	75

Each rainwater control station is identified by a product code. Each digit in the code is described below.



Booster Pump Configuration	Simplex	Constant Speed	Motor HP
(Ordered Separately	Duplex	Variable Speed	

Please contact Watts Engineering for a comprehensive submittal package based upon selected options

